

OUH Series

OIL FIRED UNIT HEATERS







OUH Series

OIL FIRED UNIT HEATERS

Introduction

The AmbiRad range of oil fired unit heaters is suitable for a wide variety of commercial and industrial applications.

OUHA units are fitted with a high capacity axial fan for optimum air distribution. The OUHA 60 - 100 models are fitted with twin fans.

OUHC models have a centrifugal fan for ducted installations.



Model Range

The OUH Series oil fired heaters are available in six heat outputs ranging from 31kW to 98kW, for use on 35 seconds oil. Alternatively, units may be specified for use with Kerosene (28 seconds).

Features & Benefits

- High thermal efficiency 89 91% (based on net calorific value) resulting in lower running costs
- Space saving all units can be either suspended or base mounted thereby freeing up floor space for production or storage requirements
- Simple low installation costs
- Units 30, 60 and 90 are eligible for Enhanced Capital Allowances

Optional Equipment

A range of options are available. These include:

- · Stainless steel heat exchanger
- High/low burner on models 60 100
- Combustion air adaptor
- SmartCom control complete with summer fan only facility
- Vertical louvres and downflow nozzles
- Wall brackets
- Mixing plenum box dampers and filters (OUHC only)



This symbol verifies that models 30, 60 and 90 currently qualify for the ECA scheme, an up-front tax relief enabling businesses that invest in energy-saving equipment to claim 100% first-year capital allowances against their taxable profits.



Specification

Heat Exchanger and Burner

The high efficiency heat exchanger is designed for both long operational life and to have minimal resistance to airflow through the unit.

Air Distribution

Powerful axial fans fitted on OUHA models provide optimum air distribution via horizontal outlet louvres.

OUHC units are designed for ducted applications and are fitted with centrifugal fans and a duct spigot outlet. A fan box plus optional dampers is also available on OUHC models.

Cabinets

Cabinets are constructed from electro zinc coated steel panels, finished in epoxy polyester powder coated paint.

Safety Controls

To ensure safe automatic operation, each unit is fitted as standard with comprehensive safety controls and flame monitoring. To prevent against insufficient airflow a limit thermostat is fitted which shuts down the heater in the event of overheating.

Installation

Units may be suspended or alternatively mounted on a suitable non-combustible support. Four M10 suspension points are provided to each heater.

Each heater is supplied with a loose fire valve and oil filter. An additional oil fire valve should be installed external to the building where required in accordance with BS 5410:Part2:1978.

A single phase electrical supply is required to each unit. This supply should not be switched off except for maintenance.

An optional rear spigot connection can be provided when ducted combustion air to the burner is required.

Units must not be installed in atmospheres containing highly flammable or explosive vapours, combustible dust, halogenated hydrocarbons or chlorinated vapours. They are also unsuitable for areas where contaminants may affect electrical motors or connections.

Applications

- Factories
- Greenhouses
- Warehouses
- Workshops
- Showrooms



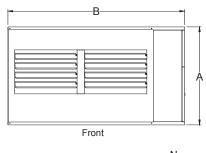
TECHNICAL DATA										
Model		OUH 30	OUH 40	OUH 60	OUH 70	OUH 90	OUH 100			
Nominal heat output ECA listed Airflow Temperature rise Throw ¹ (OUHA) External static pressure (OUHC)	kW m ³ /h K m Pa	31 ✓ 3240 29 21 150	39 TBA 3672 32 23 150	59 ✓ 5760 30 31 180	70 TBA 6840 31 37 150	88 ✓ 8784 30 36 180	98 TBA 9468 32 39 180			
Fuel Consumption Fuel consumption (35 secs) Fuel connection	l/h Rc	3.5 3⁄8"	4.5 3⁄8"	6.5 3⁄8"	8.0 3⁄8"	9.7 ¾"	11.6 ³⁄8"			
Electrics Supply Electrics FLC (OUHA) Electrics FLC (OUHC)	V/ph/hz amps amps	230/1/50 1.6 8.0	230/1/50 1.6 8.0	230/1/50 2.8 11.0	230/1/50 2.8 11.0	230/1/50 3.4 15.0	230/1/50 4.8 15.0			
Recommended mounting height ² Noise level ³	m dB(A)	2.0 - 3.2 61	2.0 - 4.0 65	2.4 - 5.0 68	2.4 - 5.0 69	2.4 - 5.0 71	2.4 - 5.0 72			
Net weight Axial (OUHA) Centrifugal (OUHC)	kg kg	116 138	116 138	177 212	177 212	240 280	240 280			

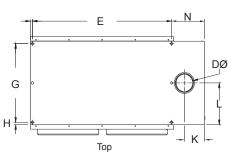
1 Throw is dependent on mounting height, building height, room temperature and louvre settings

2 Recommended height to underside of heater for standard horizontal discharge units. For buildings over 4 metres high, air re-circulation fans are recommended in conjunction with the heaters. 3 Noise levels measured at 3 metres from appliance for OUHA models

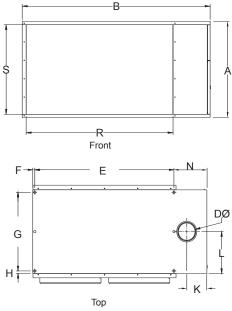
DIMENSIONS											
Model	OUH 30	OUH 40	OUH 60	OUH 70	OUH 90	OUH 100					
A (unit height)	780	780	780	780	980	980					
B (unit width)	1050	1050	1475	1475	1750	1750					
C (unit depth)	895	895	895	895	1025	1025					
D (flue diameter)	125	125	150	150	175	175					
E	755	755	1177	1177	1365	1365					
F	17	17	17	17	17	17					
G	640	640	640	640	770	770					
H	20	20	20	20	20	20					
J	36	36	36	36	36	36					
K	183	183	170	170	231	231					
L	340	340	340	340	405	405					
M	1175	1246	1175	1175	1376	1376					
N	212	212	212	212	300	300					
P	139	139	139	139	219	219					
R (duct outlet OUHC)	729	729	1151	1151	1339	1339					
S (duct outlet OUHC)	730	730	730	730	930	930					

OUHA Axial Fan





OUHC Centrifugal Fan





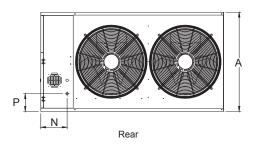
säf

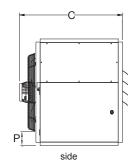
сом

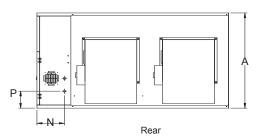
AmbiRad Limited Fens Pool Avenue Brierley Hill West Midlands DY5 1QA United Kingdom

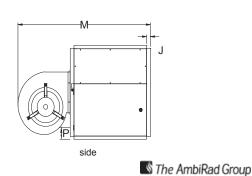
Telephone: Facsimile: Email: Website:

01384 489700 01384 489707 marketing@ambirad.co.uk www.ambirad.co.uk









Document reference number: GB/WA//068/0411



AmbiRad UK is a registered trademark of AmbiRad Limited. Because of continuous product innovation, AmbiRad reserves the right to change product specification without due notice.